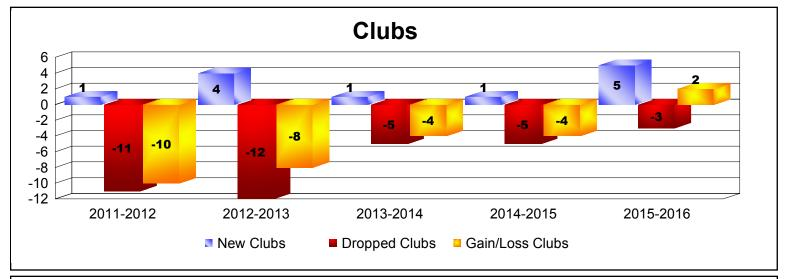
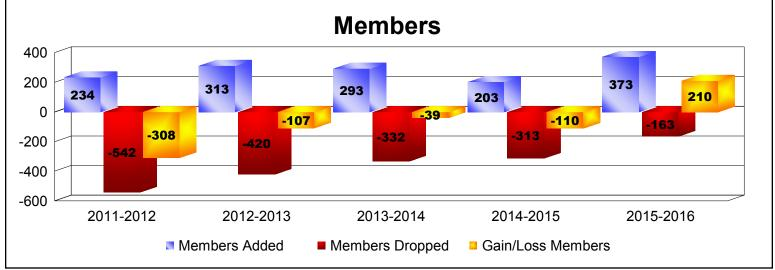
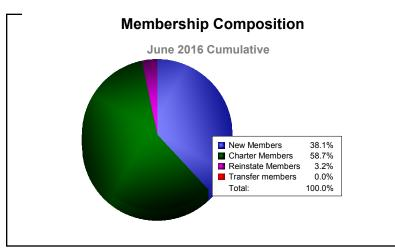
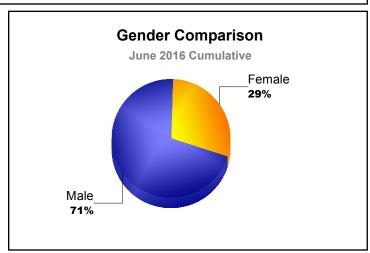
District 321B2 As of June 2016 Cumulative

Year	New Clubs	Dropped Clubs	Gain/ Loss Clubs	New Members	Charter Members	Reinstate Members	Transfer Members	Total Member Added	Total Members Dropped	Gain/ Loss Members
2011-2012	1	-11	-10	79	20	134	1	234	-542	-308
2012-2013	4	-12	-8	119	101	50	43	313	-420	-107
2013-2014	1	-5	-4	80	106	106	1	293	-332	-39
2014-2015	1	-5	-4	113	53	28	9	203	-313	-110
2015-2016	5	-3	2	142	219	12	0	373	-163	210
Average	2	-7	-5	107	100	66	11	283	-354	-71









MBR0065 Page 1 of 1 9/15/2016 10:43:25AM